



AMERICAS





About this product

Ology® height-adjustable desks and benches support the wellbeing of workers in any health-conscious work environment regardless of size, layout, or footprint.

The reference product is a dual-sided bench table covering $0.93~\rm m^2$ meaning $1.08~\rm units$ are required to meet the functional unit of one square meter of physical floor space for a 10-year period.

Date of Issue: May 26, 2023 Date of Expiration: May 26, 2028

About this document

This declaration describes the Life Cycle Assessment of the Ology® desks and benches is produced for the Americas by Steelcase Inc. in the United States. The assessment is performed according to the ISO standards 14040 (2006), 14044 (2006) and 14025 (2006), and BIFMA PCR for Tables: UNCPC 3812 (2020) to generate an EPD for business-to-business and business-to-consumer communication.

Learn more

- Explore Steelcase environmental philosophy and commitments overview.
- Find product details and sustainability certifications on product page at steelcase.com.
- · See our product warranty.
- Contact epd@steelcase.com for any EPD-related guestions or inquiries.

ASSESSMENT OVERVIEW

EPD commissioner	Steelcase® Inc			
Corporate Address	901 44th Street SE Grand Rapids, Michigan 49508-7594 United States			
Product group	Tables			
Product name	Ology®			
Product intended use	Desk			
Product reference service life	10 years			
Reference standards	ISO 14025, ISO 14040, ISO 14044			
EPD scope	Cradle to grave			
EPD number	EPD10844			
Date of issuance	May 26, 2023			
Date of expiration	May 26, 2028			
EPD type	Product specific			
EPD Product Coverage	Ology® desks and benches for the Americas market, including styles starting with codes: OLE, OLS, OLB			
Intended audience	Business to business and business to consumer			
Year of reported manufacturer data	2021			
Functional unit	One square meter of physical floor space for a reference service life of 10 years			
Applicable markets/regions	Americas			
LCA software and database version	GaBi 10.6.2.9; GaBi database, 2022.2			
LCIA methodology and version number	TRACI 2.1			
Program administrator	NSF Certification LLC 789 N. Dixboro, Ann Arbor, MI 48105 www.nsf.org			
Reference PCR and version number	BIFMA PCR for Tables: UNCPC 3812 (BIFMA PCR, 2020)			
PCR reviewer	Review Panel Chaired by Dr. Thomas Gloria			
EPD reviewer	External review conducted by:			
	Jack Geibig, jqeibig@ecoform.com Jack Geibig, jqeibig@ecoform.com This declaration and its Life Cycle Assessment was independently verified in accordance with ISO standards 14040 (2006), 14044 (2006) and 14025 (2006), and BIFMA PCR for Tables UNCPC 3812 (2020).			
LCA reviewer	External review conducted by: Jack Geibig, jaeibig@ecoform.com Jack Julia The product Life Cycle Assessment was conducted in accordance with ISO 14044 and the			
Disclaimer	reference PCR. The PCR this EPD was based on was written to determine the potential environmental impacts of a table product from cradle to grave. It was not written to support comparative assertions. EPDs based on different PCRs, or different calculation models, may not be comparable. When attempting to compare EPDs or life cycle impacts of products from different companies, the user should be aware of the uncertainty in the final results, due to and not limited to, the practitioner's assumptions, the source of the data used in the study, and the specifics of the product modeled.			

ASSESSMENT PARAMETERS

Functional unit

One square meter of physical floor space for a reference service life of 10 years. To fulfill the functional unit, 1.08 units are required.

Product scope

The product assessed for Ology® is the dual-sided bench (product number OLBELRQD), including two attached desks (only one shown in picture), a rectangular top, and height-adjustable base with cable management, a standard attached storage tray, and electrical user interface switch.

Results presented on the subsequent pages are considered to have the highest impacts of all Ology® desks and benches configurations as the bench reviewed is the heaviest product by mass of the Ology® family. The results presented in the EPD are a conservative estimate for all products listed. The walk station (OLWALK) is excluded from this EPD.

One height adjustable Ology® bench classified in the subcategory multi-purpose is intended for use by 2 occupants at one time.



Manufacturing location

Product SKUs within the variation allowance

Kentwood, MI

Desks and benches SKUs starting with OLE, OLS, and OLB.

Applicable markets and regions

Americas

Assessment goal and scope

The potential environmental impacts of Ology® and its packaging throughout its entire life cycle – including raw materials extraction, production, transport, use, and end of life – were assessed. In the absence of primary information, the GaBi database was used for secondary data.

The life cycle stages included in this assessment follow the BIFMA PCR for Tables: UNCPC 3812. Material acquisition and preprocessing (including transportation), production, distribution, use and end-of-life are assessed for the desk product.

For desks, no impacts associated with its use are included in the assessment. Instead, energy usage requirements in kW-hr for 1 hour of usage are reported. An hour of usage includes adjusting the table from minimum height to maximum height, then returning the product to minimum height. The product reviewed requires 0.003 kWh per hour per workstation, or 0.006 kWh per hour for one product.

Assessment boundary

The Life Cycle Assessment considers the full life cycle of the product as described here, cradle to grave. Life cycle stages and phase included in this assessment follow the BIFMA PCR for Tables and are presented in the following table.

		Stage	Status
67	Cradle to inbound gate MATERIALS ACQUISITION Raw material extraction, pre-processing and transportation of materials to suppliers.	A1. Raw material supply	√
		A2. Transport	✓
<u></u>	Gate to gate PRODUCTION PROCESS Transportation of furniture components and materials from Tier 1 suppliers to Steelcase final manufacturing facility. External and internal production.	A3. Manufacturing	✓
	Gate to grave DISTRIBUTION, USE AND END OF LIFE Distribution of products, installation, use and end of life.	A4. Transport	✓
		A5. Installation	√
		B1. Use	✓
		B2. Maintenance/cleaning	√
		B3. Repair	✓
		B4. Replacement	✓
JH.		B5. Refurbishment	√
		B6. Operational energy use	✓
		B7. Operational water use	√
		C1. Disassembly	✓
		C2. Transport	✓
		C3. Waste processing	√
		C4. Disposal	√
	Beyond the boundary	D. Reuse/recovery	√

RESULTS

The product and packaging compositions, recycled content, recyclability visuals, and life cycle impacts below relate specifically to the configuration of one m² (1.08 units) of an Ology® bench with the highest impacts in the Americas consisting of a desk with a height-adjustable base and rectangular top. Product numbers represented by these results include styles starting with OLE, OLS, and OLB.

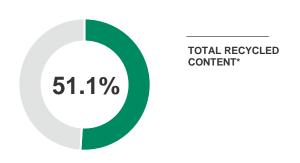
Product composition per m²

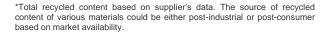
Material	Weight (kg)	Weight (%)	Resource Type
Steel	72.362	51.60%	Recycled, Virgin Non-renewable
Fiberboard	48.057	34.30%	Recycled, Virgin Renewable
Aluminum	9.299	6.60%	Recycled
Electrical Components	6.051	4.60%	Virgin Non- renewable
Electronic Motor	1.440	1.10%	Virgin Non- renewable
Other	2.373	1.70%	Virgin Non- renewable
Total	140.146	100.00%	

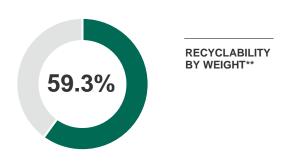
Product packaging composition per m²

Material	Weight (kg)	Weight (%)	Resource Type
Cardboard	5.774	90.00%	Renewable
EPP Foam	0.487	7.59%	Non-renewable
PE	0.133	2.07%	Non-renewable
PP	0.022	0.34%	Non-renewable
Total	6.416	100.00%	

Product recycled content* and recyclability** summary







^{**}Recyclability: this recyclability rate is the maximum amount of the product that is recyclable, based on the availability of recycling facilities in the specified regions and the ability of the product to be disassembled. Note that, per the requirements of the PCR, the end-of-life results presented in this EPD were calculated using the US EPA's recycling rates within the 2020 Municipal Solid Waste Report for parts that can be disassembled.

Life cycle impact by category and stage

Environmental impacts were calculated using the GaBi software platform. Impact results according to the BIFMA PCR have been calculated using TRACI 2.1 characterization factors, as well as LCI indicators for primary energy and water usage. Results presented in this report are for one m² (1.08 units) of an Ology bench with the highest impacts in the Americas, maintained for 10 years. Additionally, the results are relative expressions and do not predict impacts on category endpoints, the exceeding of thresholds, safety margins, or risks.

		Life cycle stages				
	Unit	A1-A2 Materials acquisition	A3 Production process	A4-B7 Distribution & Use	C1-C4 End of life	Totals
*Global warming potential (100 years) Warming of the atmosphere caused by the global release of greenhouse gases.	kg CO2 eq	2.61E+02	3.67E+01	4.29E+01	5.79E+01	3.99E+02
*Acidification Emissions that increase the acidity of the environment due to various chemical reactions and/or biological activity, or by natural circumstances.	kg SO2 eq	1.31E+00	1.25E-01	1.99E-01	2.40E-01	1.87E+00
*Photochemical ozone creation (Smog) Through various chemical reactions, which occur between nitrogen oxides (NOx) and volatile organic compounds (VOCs) in sunlight.	kg O3 eq	1.51E+01	2.03E+00	4.61E+00	8.73E-01	2.27E+01
*Eutrophication Enrichment of an aquatic ecosystem with nutrients (nitrates, phosphates) that accelerate biological productivity and an undesirable accumulation of algal biomass.	kg N eq	5.68E+01	3.10E+00	3.39E+00	2.06E+00	6.53E+01
*Ozone depletion Reduction of the stratospheric ozone layer due to anthropogenic emissions of ozone depleting substances.	kg CFC-11 eq	2.01E-07	5.77E-12	8.12E-14	1.76E-13	2.01E-07
Primary energy demand Energy consumption at the source.	MJ	5.89E+03	9.74E+02	6.28E+02	8.55E+01	7.57E+03
Net freshwater usage Freshwater used and otherwise not recoverable.	kg	2.62E+03	1.87E+02	8.45E+01	5.78E+01	2.95E+03
Renewable primary resources used as an energy carrier First use materials from renewable sources with energy content used as a fuel	MJ	0.00E+00	8.08E+01	0.00E+00	0.00E+00	8.08E+01
Renewable primary resources used as material First use materials from renewable sources with energy content used as a material	MJ	2.15E+03	6.12E+02	6.04E+02	7.83E+01	3.44E+03
Non-renewable primary resources used as an energy carrier First use materials from non-renewable sources with energy content used as a fuel	MJ	9.62E+02	5.51E+01	0.00E+00	0.00E+00	1.02E+03
Non-renewable primary resources used as material First use materials from non-renewable sources with energy content used as a material	MJ	0.00E+00	1.17E+00	0.00E+00	3.31E+01	3.43E+01
Recovered energy Energy recovered from disposal of waste in previous systems	MJ	0.00E+00	1.72E+00	0.00E+00	4.38E+01	4.55E+01

*Methods: TRACI 2.1

Global warming potential summary



398.5 kg total CO₂-eq footprint

ADDITIONAL ENVIRONMENTAL INFORMATION

Improper disposal of product: At the end of its useful life, manage Steelcase products correctly in accordance with all applicable regulations for effective end-of-life management, including recycling, disposal, or incineration. Improper management may result in the release of chemicals that may represent a risk to the environment and human health & safety.

REFERENCES

Life Cycle Assessment, LCA Report for Steelcase. WAP Sustainability Consulting. November 2022.

NSF BIFMA Product Category Rule (PCR) for Tables: UNCPC 3812.

ISO 14025:2006 Environmental Labels and Declarations - Type III Environmental Declarations - Principles and Procedures.

ISO 14040:2006 Environmental Management – Life Cycle Assessment – Principles and Framework, Requirements and Guidelines.

ISO 14044:2006 Environmental Management – Life cycle assessment – Requirements and Guidelines.

ISO 14044: 2006/ Amd 1:2017 Environmental Management – Life cycle assessment – Requirements and Guidelines – Amendment 1.



Visit steelcase.com







