GAF EverGuard® TPO Fleece-Back Membrane



GAF, a Standard Industries company, is the leading roofing and waterproofing manufacturer in North America. For more than 135 years, GAF has been trusted to protect what matters most for families,communities and business owners with its innovative solutions and focus on customer service. GAF's leadership extends to its commitment to making a positive impact on its communities,industry, and planet. Learn more at www.GAF.com.



The perfect choice if you're looking to avoid the expense of removing an existing roofing system before installing a new one.



GAF EverGuard® TPO Fleece-Back Membrane Single Ply Roofing Membrane (TPO)



This declaration is an environmental product declaration (EPD) in accordance with ISO 14025 and ISO 21930-2017. EPDs rely on Life Cycle Assessment (LCA) to provide information on a number of environmental impacts of products over their life cycle. Exclusions: EPDs do not indicate that any environmental or social performance benchmarks are met, and there may be impacts that they do not encompass. LCAs do not typically address the site-specific environmental impacts of raw material extraction, nor are they meant to assess human health toxicity. EPDs can complement but cannot replace tools and certifications that are designed to address these impacts and/or set performance thresholds – e.g., Type 1 certifications, health assessments and declarations, environmental impact assessments, etc. Accuracy of Results: EPDs regularly rely on estimations of impacts, and the level of accuracy in estimation of effect differs for any particular product line and reported impact. Comparability: EPDs are not comparative assertions and are either not comparable or have limited comparability when they cover different life cycle stages, are based on different product category rules or are missing relevant environmental impacts. EPDs from different programs may not be comparable.

EPD PROGRAM AND PROGRAM OPERATOR NAME,	NSF International, 789 N. Dixbo	oro Rd, Ann Arbor, MI 48105,www.nsf.org				
ADDRESS, LOGO, AND WEBSITE GENERAL PROGRAM INSTRUCTIONS AND VERSION	NSE Cartification Delicion for E	or Environmental Product Declarations (EPD): November 1,				
NUMBER	2022	Invironmental Floduct Declarations (EFD). November 1,				
	GAF					
MANUFACTURER NAME AND ADDRESS	1 Campus Drive					
	Parsippany, NJ 07054					
DECLARATION NUMBER	EPD10914					
DECLARED PRODUCT & DECLARED UNIT	GAF EverGuard® TPO Fleece- Declared Unit = 1 m ²	-Back Membrane				
REFERENCE PCR AND VERSION NUMBER	NSF International: Product Cate Single Ply Roofing Membranes Valid through July 17, 2024					
DESCRIPTION OF PRODUCT APPLICATION/USE	Single Ply Roofing Membrane ((TPO)				
PRODUCT RSL DESCRIPTION	N/A					
MARKETS OF APPLICABILITY	Global					
DATE OF ISSUE	02/02/2024 - 02/02/2029					
PERIOD OF VALIDITY	5 Years					
EPD TYPE	Product Specific					
DATASET VARIABILITY	N/A					
EPD SCOPE	Cradle-to-Gate with options	;				
YEAR(S) OF REPORTED PRIMARY DATA	2021					
LCA SOFTWARE & VERSION NUMBER	LCA for Experts v. 10.6 GAF EPD Generator Tool Versi	version 1.0				
LCI DATABASE(S) & VERSION NUMBER	Sphera database & USLCI v2.0	v2.0				
LCIA METHODOLOGY & VERSION NUMBER	TRACI 2.1; CML 4.1					
The sub-category PCR review was conducted by:						
This declaration was independently verified in accordance w 21930:2017, Sustainability in buildings and civil engineering environmental product declarations of construction products core PCR, with additional considerations from ISO 21930:20 (2012).	works - Core rules for and services, serves as the	ack Geibig, EcoForm, LLC jgeibig@ecoform.com				
This life cycle assessment was conducted in accordance wi	th ISO 14044 and the	ustainable Solutions Corporation				
reference PCR by:						
This life cycle assessment was independently verified in acc the reference PCR by: Environmental declarations from different programs (ISO 14025) may not be comparable	Ja	ack Geibig, EcoForm, LLC jgeibig@ecoform.com منظمه المعامية				

Comparison of the environmental performance using EPD information shall consider all relevant information modules over the full

life cycle of the products within the building.

This PCR allows EPD comparability only when the same functional requirements between products are ensured and the requirements of ISO 21930:2017 §5.5 are met. It should be noted that different LCA software and background LCI datasets may lead to differences results for upstream or downstream of the life cycle stages declared.

GAF EverGuard® TPO Fleece-Back Membrane

Single Ply Roofing Membrane (TPO)

General Information

Description of Company/Organization

Founded in 1886, GAF is the leading roofing manufacturer in North America. As a member of the Standard Industries family of companies, GAF is part of the largest roofing and waterproofing business in the world. The company's products include a comprehensive portfolio of roofing and waterproofing solutions for residential and commercial properties as well as for civil engineering applications. The full GAF portfolio of solutions is supported by an extensive national network of factory-certified contractors. GAF continues to be the leader in quality and offers comprehensive warranty protection on its products and systems. The company's success is driven by a commitment to empowering its people to deliver advanced quality and purposeful innovation. For more information about GAF, visit www.gaf.com.

According to

ISO 14025, ISO 14044,

and ISO 21930:2017

Certif Environn Product De

NSF

GAL

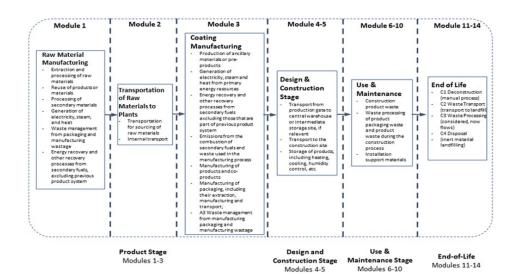
Product Description

EverGuard® TPO Fleece-Back membrane is a single-ply roofing product and is designed to be used as an outer roof layer, either in new construction or re-covering applications. It is made of two layers of thermoplastic polyolefin (TPO) bonded to a layer of polyester scrim in the middle. This configuration meets all the inherent properties and performance which TPO is known for, including excellent seam strength, long-term weathering, natural resistance to fungi, energy savings, and more.

The products included in this EPD are:

- EverGuard® TPO Fleece-Back 45-mil Membrane
- EverGuard® TPO Fleece-Back 60-mil Membrane
- EverGuard® TPO Fleece-Back 80-mil Membrane

Flow Diagram



GAF EverGuard® TPO Fleece-Back Membrane



According to ISO 14025, ISO 14044, and ISO 21930:2017

Manufacturer Specific EPD

Single Ply Roofing Membrane (TPO)

This product-specific EPD was developed based on the cradle-to-gate with options (modules A1-A5, C1-C4) Life Cycle Assessment. The EPD accounts for raw material extraction and processing, transport, product manufacturing, distribution, installation, and disposal. Manufacturing data were gathered directly from company personnel. For any product group EPDs, an impact assessment was completed for each product. Product grouping was considered appropriate if the individual product impacts differed by no more than ±10% in any impact category. Average product representations were determined by conducting a weighted average of the manufacturing inventory based on total production in the reference year. Product formulations are consistent between different thicknesses of a product group and across various manufacturing sites.

Application

EverGuard® TPO Fleece-Back membrane is a single-ply roofing product and is designed to be used as an outer roof layer, either in new construction or re-covering applications.

Material Composition

The primary product components and/or materials must be indicated as a percentage mass to enable the user of the EPD to understand the composition of the product in delivery status.

The average composition of a EverGuard® TPO Fleece-Back Membrane Single Ply Roofing Membrane (TPO) is as follows:

	Percentage in mass (%)
Material	Value
TPO Resin	53-63%
Polyester Scrim	2-10%
UV Weathering Agent	1.5-3.5%
Filler	20-30%
Pigment	1-5%
Fleeceback	5-15%
Total	100.00%

**The GAF product modelled in this study contains no substances that are required to be reported as hazardous, nor are any such substances utilized in its production.

GAF EverGuard® TPO Fleece-Back Membrane

Single Ply Roofing Membrane (TPO)



According to ISO 14025, ISO 14044, and ISO 21930:2017

Technical Data

This product-specific EPD was developed based on the cradle-to-gate with options (modules A1-A5, C1-C4) Life Cycle Assessment. The EPD accounts for raw material extraction and processing, transport, product manufacturing, distribution, installation, and disposal. Manufacturing data were gathered directly from company personnel. For any product group EPDs, an impact assessment was completed for each product. Product grouping was considered appropriate if the individual product impacts differed by no more than ±10% in any impact category. Average product representations were determined by conducting a weighted average of the manufacturing inventory based on total production in the reference year. Product formulations are consistent between different thicknesses of a product group and across various manufacturing sites.

Physical Properties	ASTM Test Method	ASTM D6878 Minimum	EverGuard [®] Typical Test Data*
Breaking Strength	ASTM D751 Grab Method	220 lbf/in. (38.5 kn/m)	400 lbf x 360 lbf (596 x 536 kg/m)
Factory Seam Strength	ASTM D751	66 lbf (98.34 kg/m)	145 lbf (membrane failure) (216 kg/m)
Elongation at Break	ASTM D751	15%	30%
Heat Aging	ASTM D573	90% Retention of Breaking Strength and	100%
Tear Strength ASTM D751 8" x 8" (203 x 203 mm) Sample		55 lbf (81.95 kg/m)	70 lbf x 130 lbf (104 x 194 kg/m)
Puncture Resistance	FTM 101C Method 2031	Not Established	>380 lb. (172 kg)
Cold Brittleness	ASTM D2137	-40 [°] C	-40 [°] C
Permeance	ASTM E96	Not Established	<0.08 Perms
Dimensional Change	ASTM D1204 @158 [°] F (70 [°] C), 6 hrs.	+/-1%	0.4%
Water Absorption	ASTM D471 @158 [°] F (70 [°] C), 1 week	+/-3.0% (top coating only)	0.7%
Hydrostatic Resistance	ASTM D751 Method D	Not Established	430 psi
Ozone Resistance	ASTM D1149	No cracks @ 7 x magnification	No visible deterioration @ 7 x magnification
Reflectivity (white) Initial/Aged	ASTM C1549 ASTM E903	N/A N/A	0.76/0.68 81.9% Reflectance
Emissivity (white) Initial/Aged	ASTM C1371 ASTM E403	N/A N/A	0.90/0.83
Weather Resistance	ASTM G155/D6878	10,080 KJ/(m ^{2 ·} nm) at 340 nm	>25,000 KJ/(m ^{2 ·} nm) at 340 nm
Heat Aging	ASTM D573	≤1.5% Weight change after 8 Weeks @ 275° F	Pass
Thickness Above Scrim	ASTM D7635	0.015"	24.1 mil (Nominal)

*Values stated are approximate and subject to normal manufacturing variation. These values are not guaranteed and are provided solely as a guide.

GAF EverGuard® TPO Fleece-Back Membrane

Single Ply Roofing Membrane (TPO)

Placing on the Market / Application Rules

According to GAL

ISO 14025, ISO 14044, and ISO 21930:2017

The standards that can be applied for EverGuard® TPO Fleece-Back Membrane are:

- ASTM D751

- ASTM D573

- ASTM D2137
- ASTM E96
- ASTM D1204
- ASTM D6878

Properties of Declared Product as Shipped

After manufacturing, the product is prepared for shipment to the customer. The membrane is reeled on a cardboard core and wrapped in plastic film. Additional packaging materials include product labels, a cardboard protective sheet and steel strap. The product is then shipped on wooden pallets to the customer.

GAF EverGuard® TPO Fleece-Back Membrane

Single Ply Roofing Membrane (TPO)

Methodological Framework

Declared Unit

The declaration refers to the declared unit of 1 m² as specified in the PCR.

Name		Unit		
Name	45-mil	60-mil	80-mil	Unit
Declared unit	1 m²			
Weight per declared unit	1.41	1.45	2.01	kg
Thickness to achieve Declared Unit	45	60	80	mm

System Boundary

This is a cradle-to-gate with options Environmental Product Declaration intended for Business-to-Business (B2B) purposes. The following life cycle phases were considered:

According to

ISO 14025, ISO 14044, and ISO 21930:2017

Pro	duct St	age	-	nstruction cess Stage	Use Stage				End-of-Life Stage*			Benefits and Loads Beyond the System Boundaries				
Raw material supply	Transport	Manufacturing	Transport from gate to the site	Construction/ installation process	nse	Maintenance	Repair	Replacement	Refurbishment	Operational energy use	Operational water use	Deconstruction /demolition	Transport	Waste processing	Disposal	Reuse-Recovery- Recycling potential
A1	A2	A3	A4	A5	B1	B2	B3	B4	B5	B6	B7	C1	C2	C3	C4	D
Х	Х	Х	Х	X	MND	MND	MND	MND	MND	MND	MND	Х	Х	Х	Х	MND

Description of the System Boundary Stages Corresponding to the PCR

(X = Included; MND = Module Not Declared)

*This includes provision of all materials, products and energy, packaging processing and its transport, as well as waste processing up to the end-of waste state or disposal of final residues.

Reference Service Life

The reference service life of GAF EverGuard® TPO Fleece-Back Membrane is not declared due to the exclusion of the use-phase.

Allocation

Co-product allocation was determined on a mass basis.

GAF EverGuard® TPO Fleece-Back Membrane



ISO 14025, ISO 14044, and ISO 21930:2017

Cut-off Criteria

Single Ply Roofing Membrane (TPO)

Processes whose total contribution to the final result, with respect to their mass and in relation to all considered impact categories, is less than 1% can be neglected. The sum of the neglected processes may not exceed 5% by mass of the considered impact categories. For that a documented assumption is admissible.

For Hazardous Substances the following requirements apply:

- The Life Cycle Inventory (LCI) of hazardous substances will be included, if the inventory is available.
- If the LCI for a hazardous substance is not available, the substance will appear as an input in the LCI of the product.
- If the LCI of a hazardous substance is approximated by modeling another substance, documentation will be provided.

This EPD is in compliance with the cut-off criteria. No processes were neglected or excluded. Capital items for the production processes (machine, buildings, etc.) were not taken into consideration.

Data Sources

Primary data were collected for every process in the product system under the control of GAF. Secondary data from the Sphera (GaBi Content Version 2022.1) and USLCI databases. 2012. were utilized when necessary. These data were evaluated and have temporal. geographic, and technical coverage appropriate to the scope of the product category.

Data Quality

The data sources used are complete and representative of global systems in terms of the geographic and technological coverage and are a recent vintage (i.e., less than ten years old). The data used for primary data are based on direct information sources of the manufacturers. Secondary data sets were used for raw materials extraction and processing, end of life, transportation, and energy production flows. Wherever secondary data is used, the study adopts critically reviewed data for consistency, precision, and reproducibility to limit uncertainty. When a material is not available in the available LCI databases, another chemical which has similar manufacturing and environmental impacts may be used as a proxy, representing the actual chemical.

Important data quality factors include precision (measured, calculated, or estimated), completeness (e.g., unreported emissions or excluded flows), consistency (uniformity of the applied methodology throughout the study), and reproducibility (ability for another researcher reproduce the results based on the methodological information provided). Each dataset has an overall rating from one to four, one being "very good" and four being "poor." The individual datasets were scored and aggregated to determine the data has an overall average rating of 2.1.

Period Under Review

The period under review is the full calendar year of 2021.

Treatment of Biogenic Carbon

The uptake and release of biogenic carbon throughout the product life cycle follows ISO 21930:2017 Section 7.2.7.

Comparability and Benchmarking

A comparison or an evaluation of EPD data is only possible if all data sets to be compared were created according to ISO 21930 and the building context, respectively the product-specific characteristics of performance, are taken into account. Environmental declarations from different programs may not be comparable. Full conformance with the PCR allows for EPD comparability only when all stages of a product's life cycle have been considered, and the same sub-category PCR, when applicable. Additionally, the functional/declared unit must also be comparable. However, variations and deviations are possible. In order to support comparative assertions, this EPD meets all comparability requirements stated in ISO 14025:2006. However, differences in certain assumptions, data quality, and variability between LCA data sets may still exist. As such, caution should be exercised when evaluating EPDs from different manufacturers as the EPD results may.

Units

The LCA results within this EPD are reported in SI units.

GAF EverGuard® TPO Fleece-Back Membrane Single Ply Roofing Membrane (TPO)

Life Cycle Inventory and Scenarios

Background data

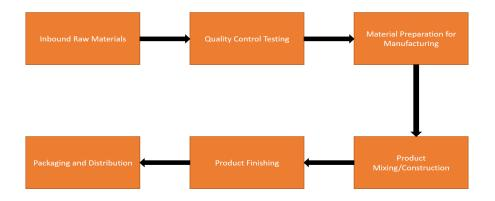
For life cycle modeling of the considered products, the LCA for Experts v. 10.6 Software System for Life Cycle Engineering, developed by Sphera, is used. The Sphera and USLCI databases contain consistent and documented datasets which are documented online. To ensure comparability of results in the LCA, the basic data of the Sphera database were used for energy, transportation, and auxiliary materials.

According to

ISO 14025, ISO 14044, and ISO 21930:2017

Manufacturing

Single Ply Roofing Membrane (TPO) is manufactured in Cedar City, Utah; Gainesville, Texas; New Columbia, Pennsylvania; Mt. Vernon, Indiana and begins with the inbound reception of raw materials. The process begins with adding polymers, performance enhancing ingredients, and other option ingredients to a mixer. The inputs are blended, heated, and then extruded onto the top and bottom of a scrim to form laminated layers. The membrane is then cooled by passing through a series of rollers, wound into rolls or cut to size, and packaged for shipment. The table below describes which facility(ies) produce the product of the study. If multiple facilities produced the product, then a weighted average of total production was used to produce an average life cycle inventory from those facilities.



Product Type	Manufacturing location
	Cedar City, UT
TPO	Gainesville, TX
	Mount Vernon, IN
	New Columbia, PA

Packaging

The packaging material is composed primarily of plastic materials. Single ply roofing products are shipped on pallets and wrapped in plastic film.

	Quantity (% By Weight)
Material	Value
Cardboard	1.10%
Wood	23.34%
Paper	2.51%
Plastic	73.04%
Total	100.00%

GAF EverGuard® TPO Fleece-Back Membrane Single Ply Roofing Membrane (TPO)



According to ISO 14025, ISO 14044, and ISO 21930:2017

Transportation

Transport to Building Site (A4)		
Name	Value (45-mil / 60- mil / 80-mil)	Unit
Fuel type	Die	sel
Liters of fuel	38	l/100km
Transport distance	970	km
Capacity utilization (including empty runs)	90	%
Gross density of products transported	24 / 24 / 25	kg/m ³
Weight of products transported	-	kg
Volume of products transported	-	m ³
Capacity utilization volume factor	-	-

Product Installation

EverGuard® TPO Fleece-Back Membrane can be installed using various methods, including mechanically attached or adhesive adhered. Acceptable deck types include steel, wood, structural concrete & gypsum, light weighted insulating concrete and cementitious wood fiber. Note: Compliance with model building codes does not always ensure compliance with state or local building codes, which may be amended versions of these model codes. Always check with local building code officials to confirm compliance.

Installation Into the Building (A5)								
Name	Value (45-mil / 60- mil / 80-mil)	Unit						
Auxiliary materials	-	kg						
Water consumption	-	m ³						
Other resources	-	kg						
Electricity consumption	-	kWh						
Other energy carriers	0.00	MJ						
Product loss per declared unit	-	kg						
Waste materials at construction site	0.26	kg						
Output substance (recycle)	-	kg						
Output substance (landfill)	1.10 / 1.45 / 2.01	kg						
Output substance (incineration)	-	kg						
Packaging waste (recycle)	0.08	kg						
Packaging waste (landfill)	0.14	kg						
Packaging waste (incineration)	0.04	kg						
Biogenic carbon content of packaging	0.12	kg CO ₂ eq						
Direct emissions to ambient air*, soil, and water	0.12	kg						
VOC emissions	-	μg/m3						

*CO2 emissions to air from disposal of packaging

GAF EverGuard® TPO Fleece-Back Membrane

Single Ply Roofing Membrane (TPO)



According to ISO 14025, ISO 14044, and ISO 21930:2017

Disposal

The product is assumed to be 100% landfilled in the end-of-life disposal, in accordance with the PCR.

End of life (C1-C4)						
Name	Value (45-mil / 60-mil / 80- mil)	Unit				
Collected separately	0.00	kg				
Collected as mixed construction waste	1.10 / 1.45 / 2.01	kg				
Reuse	0.00	kg				
Recycling	0.00	kg				
Landfilling	1.10 / 1.45 / 2.01	kg				
Incineration with energy recovery	0.00	kg				
Energy conversion	-	%				
Removals of biogenic carbon	-	kg				

GAF EverGuard® TPO Fleece-Back Membrane



According to ISO 14025, ISO 14044, and ISO 21930:2017

Single Ply Roofing Membrane (TPO)

LCA Results for the EverGuard® TPO Fleece-Back 45-mil Membrane

LCIA results are relative expressions and do not predict impacts on category endpoints, the exceeding of thresholds, safety margins or risks.

Results shown below were calculated using TRACI 2.1 Methodology.

-		1							
Parameter	Parameter	Unit	A1-A3	A4	A5	C1	C2	C3	C4
GWP	Global warming potential	kg CO ₂ -Eq.	3.92E+00	1.27E-01	1.18E+00	0.00E+00	2.10E-02	0.00E+00	4.90E-01
ODP	Depletion potential of the stratospheric ozone layer	kg CFC-11 Eq.	0.00E+00	4.81E-12	3.93E-10	0.00E+00	7.96E-13	0.00E+00	1.89E-15
AP	Acidification potential for air emissions	kg SO ₂ -Eq.	0.00E+00	7.63E-04	9.70E-05	0.00E+00	1.26E-04	0.00E+00	3.57E-03
EP	Eutrophication potential	kg N-Eq.	0.00E+00	4.23E-05	-5.22E-04	0.00E+00	7.01E-06	0.00E+00	1.36E-03
SP	Smog formation potential	kg O ₃ -Eq.	3.96E+00	2.10E-02	3.21E-02	0.00E+00	3.48E-03	0.00E+00	9.56E-03
FFD	Fossil Fuel Depletion	MJ-surplus	9.86E-12	2.25E-01	2.67E+00	0.00E+00	3.72E-02	0.00E+00	1.13E-01

*All use phase and disposal stages have been considered and only those with non-zero values have been reported

Results shown below were calculated using CML 2001 - April 2013 Methodology.

CML 4.1 Impact Assessment									
Parameter	Parameter	Unit	A1-A3	A4	A5	C1	C2	C3	C4
GWP	Global warming potential	kg CO ₂ -Eq.	3.83E+00	1.27E-01	1.19E+00	0.00E+00	2.11E-02	0.00E+00	6.76E-01
ODP	Depletion potential of the stratospheric ozone layer	kg CFC-11 Eq.	5.06E-12	4.80E-12	3.94E-10	0.00E+00	7.95E-13	0.00E+00	1.10E-13
AP	Acidification potential for air emissions	kg SO ₂ -Eq.	9.06E-03	6.27E-04	1.75E-03	0.00E+00	1.04E-04	0.00E+00	1.33E-03
EP	Eutrophication potential	kg(PO ₄) ³ -Eq.	1.23E-03	1.12E-04	1.33E-04	0.00E+00	1.85E-05	0.00E+00	1.65E-03
POCP	Formation potential of tropospheric ozone photochemical oxidants	kg ethane-Eq.	1.27E-03	7.32E-05	2.84E-04	0.00E+00	1.21E-05	0.00E+00	3.26E-04
ADPE	Abiotic depletion potential for non- fossil resources	kg Sb-Eq.	1.08E-05	5.28E-11	3.23E-06	0.00E+00	8.75E-12	0.00E+00	2.65E-08
ADPF	Abiotic depletion potential for fossil resources	MJ	9.22E+01	1.62E+00	2.15E+01	0.00E+00	2.68E-01	0.00E+00	8.74E-01

*All use phase and disposal stages have been considered and only those with non-zero values have been reported

Results below contain the resource use throughout the life cycle of the product.

Parameter	Parameter	Unit	A1-A3	A4	A5	C1	C2	C3	C4
RPR _E	Renewable primary energy as energy carrier	MJ	3.56E+00	0.00E+00	8.34E-01	0.00E+00	0.00E+00	0.00E+00	8.44E-02
RPR_{M}	Renewable primary energy resources as material utilization	MJ	1.12E+00	0.00E+00	0.00E+00	0.00E+00	0.00E+00	0.00E+00	0.00E+00
NRPR _E	Nonrenewable primary energy as energy carrier	MJ	6.67E+01	1.64E+00	2.24E+01	0.00E+00	2.71E-01	0.00E+00	8.94E-01
$NRPR_{M}$	Nonrenewable primary energy as material utilization	MJ	3.01E+01	0.00E+00	0.00E+00	0.00E+00	0.00E+00	0.00E+00	0.00E+00
SM	Use of secondary material	kg	0.00E+00						
RSF	Use of renewable secondary fuels	MJ	0.00E+00						
NRSF	Use of nonrenewable secondary fuels	MJ	0.00E+00						
RE	Energy recovered from disposed waste	MJ	0.00E+00						
FW	Use of net fresh water	m ³	4.71E-02	0.00E+00	5.28E-03	0.00E+00	0.00E+00	0.00E+00	1.99E-04

GAF EverGuard® TPO Fleece-Back Membrane

Single Ply Roofing Membrane (TPO)

GAF NSF. Certifie Environme Product Deciwww.ste According to ISO 14025, ISO 14044, and ISO 21930:2017

Results below contain the output flows and wastes throughout the life cycle of the product.

Dutput Flows and Waste Categories											
Parameter	Parameter	Unit	A1-A3	A4	A5	C1	C2	C3	C4		
HWD	Hazardous waste disposed	kg	5.00E-06	0.00E+00	9.76E-10	0.00E+00	0.00E+00	0.00E+00	3.33E-11		
NHWD	Non-hazardous waste disposed	kg	2.34E-01	0.00E+00	5.29E-02	0.00E+00	0.00E+00	0.00E+00	1.23E+00		
HLRW	High-level radioactive waste	kg	0.00E+00								
ILLRW	Intermediate- and low-level radioactive waste	kg	1.82E-03	0.00E+00	3.45E-04	0.00E+00	0.00E+00	0.00E+00	7.81E-06		
CRU	Components for re-use	kg	0.00E+00								
MR	Materials for recycling	kg	4.17E-03	0.00E+00	0.00E+00	0.00E+00	0.00E+00	0.00E+00	0.00E+00		
MER	Materials for energy recovery	kg	0.00E+00								
EE	Recovered energy exported from system	MJ	0.00E+00								

*All use phase and disposal stages have been considered and only those with non-zero values have been reported

Results below contain direct greenhouse gas emissions and removals throughout the life cycle of the product.

Carbon Emis	Carbon Emissions and Removals									
Parameter	Parameter	Unit	A1-A3	A4	A5	C1	C2	C3	C4	
BCRP	Biogenic Carbon Removal from Product	kg CO ₂	0.00E+00							
BCEP	Biogenic Carbon Emissions from Product	kg CO ₂	0.00E+00							
BCRK	Biogenic Carbon Removal from Packaging	kg CO ₂	1.23E-01	0.00E+00	0.00E+00	0.00E+00	0.00E+00	0.00E+00	0.00E+00	
BCEK	Biogenic Carbon Emissions from Packaging	kg CO ₂	0.00E+00	0.00E+00	1.23E-01	0.00E+00	0.00E+00	0.00E+00	0.00E+00	
BCEW	Biogenic Carbon Emissions from Combustion of Waste from Renewable Sources Used in Production Process	kg CO ₂	0.00E+00							
CCE	Calcination Carbon Emissions	kg CO ₂	0.00E+00							
CCR	Carbonation Carbon Removal	kg CO ₂	0.00E+00							
CWNR	Carbon Emissions from Combustion of Waste from Non- renewable Sources Used in Production Process	kg $\rm CO_2$	0.00E+00							

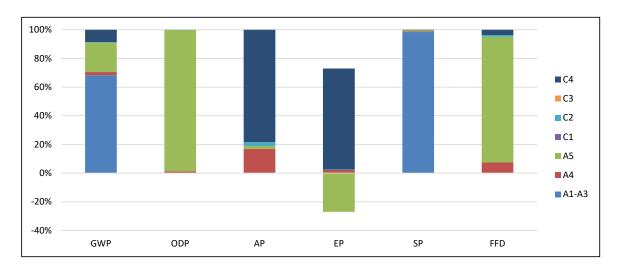
GAF EverGuard® TPO Fleece-Back Membrane



Single Ply Roofing Membrane (TPO)

LCA Interpretation for the EverGuard® TPO Fleece-Back 45-mil Membrane

The production life cycle stage (A1-A3) dominates the impacts across all impact categories. This is due to the upstream production of materials used in the product, along with natural gas use in the manufacturing of the product. The end-of-life disposal stage (C4) has significant impact in global warming potential, acidification, and eutrophication due to the 100% landfill assumption.



Emerging LCA impact categories and inventory items are still under development and can have high levels of uncertainty that preclude international acceptance pending further development. Use caution when interpreting data in these categories:

- renewable primary energy resources as energy (fuel), (RPRE);
- renewable primary resources as material, (RPRM);
- non-renewable primary resources as energy (fuel) ,(NRPRE);
- non-renewable primary resources as material (NRPRM);
- secondary materials (SM);
- renewable secondary fuels (RSF);
- non-renewable secondary fuels (NRSF);
- recovered energy (RE);
- abiotic depletion potential for non-fossil mineral resources (ADPelements).
- land use related impacts, for example on biodiversity and/or soil fertility;
- toxicological aspects;
- emissions from land use change [GWP 100 (land-use change)];
- hazardous waste disposed;
- non-hazardous waste disposed;
- high-level radioactive waste;
- intermediate and low-level radioactive waste;
- components for reuse;
- materials for recycling;
- materials for energy recovery; and
- recovered energy exported from the product system.

GAF EverGuard® TPO Fleece-Back Membrane

Single Ply Roofing Membrane (TPO)

LCA Results for the EverGuard® TPO Fleece-Back 60-mil Membrane

Results shown below were calculated using TRACI 2.1 Methodology.

TRACI 2.1 Impact Assessment											
Parameter	Parameter	Unit	A1-A3	A4	A5	C1	C2	C3	C4		
GWP	Global warming potential	kg CO ₂ -Eq.	4.91E+00	1.59E-01	1.18E+00	0.00E+00	2.62E-02	0.00E+00	6.12E-01		
ODP	Depletion potential of the stratospheric ozone layer	kg CFC-11 Eq.	0.00E+00	6.00E-12	3.93E-10	0.00E+00	9.93E-13	0.00E+00	2.36E-15		
AP	Acidification potential for air emissions	kg SO ₂ -Eq.	0.00E+00	9.52E-04	9.70E-05	0.00E+00	1.58E-04	0.00E+00	4.45E-03		
EP	Eutrophication potential	kg N-Eq.	0.00E+00	5.28E-05	-5.22E-04	0.00E+00	8.73E-06	0.00E+00	1.70E-03		
SP	Smog formation potential	kg O ₃ -Eq.	4.98E+00	2.62E-02	3.21E-02	0.00E+00	4.34E-03	0.00E+00	1.19E-02		
FFD	Fossil Fuel Depletion	MJ-surplus	1.22E-11	2.80E-01	2.67E+00	0.00E+00	4.64E-02	0.00E+00	1.41E-01		

According to

ISO 14025, ISO 14044, and ISO 21930:2017

*All use phase and disposal stages have been considered and only those with non-zero values have been reported

Results shown below were calculated using CML 2001 - April 2013 Methodology.

CML 4.1 Im	pact Assessment								
Parameter	Parameter	Unit	A1-A3	A4	A5	C1	C2	C3	C4
GWP	Global warming potential	kg CO ₂ -Eq.	4.82E+00	1.59E-01	1.19E+00	0.00E+00	2.63E-02	0.00E+00	8.44E-01
ODP	Depletion potential of the stratospheric ozone layer	kg CFC-11 Eq.	6.20E-12	5.99E-12	3.94E-10	0.00E+00	9.91E-13	0.00E+00	1.38E-13
AP	Acidification potential for air emissions	kg SO ₂ -Eq.	1.17E-02	7.82E-04	1.75E-03	0.00E+00	1.29E-04	0.00E+00	1.65E-03
EP	Eutrophication potential	kg(PO ₄) ³ -Eq.	1.52E-03	1.39E-04	1.33E-04	0.00E+00	2.31E-05	0.00E+00	2.06E-03
POCP	Formation potential of tropospheric ozone photochemical oxidants	kg ethane-Eq.	1.51E-03	9.14E-05	2.84E-04	0.00E+00	1.51E-05	0.00E+00	4.07E-04
ADPE	Abiotic depletion potential for non- fossil resources	kg Sb-Eq.	1.28E-05	6.59E-11	3.23E-06	0.00E+00	1.09E-11	0.00E+00	3.31E-08
ADPF	Abiotic depletion potential for fossil resources	MJ	1.14E+02	2.02E+00	2.15E+01	0.00E+00	3.35E-01	0.00E+00	1.09E+00

*All use phase and disposal stages have been considered and only those with non-zero values have been reported

Results below contain the resource use throughout the life cycle of the product.

Resource Use											
Parameter	Parameter	Unit	A1-A3	A4	A5	C1	C2	C3	C4		
RPR_{E}	Renewable primary energy as energy carrier	MJ	4.03E+00	0.00E+00	8.34E-01	0.00E+00	0.00E+00	0.00E+00	8.68E-02		
RPR_{M}	Renewable primary energy resources as material utilization	MJ	1.12E+00	0.00E+00	0.00E+00	0.00E+00	0.00E+00	0.00E+00	0.00E+00		
NRPR _E	Nonrenewable primary energy as energy carrier	MJ	5.71E+01	1.68E+00	2.24E+01	0.00E+00	2.79E-01	0.00E+00	9.19E-01		
$NRPR_{M}$	Nonrenewable primary energy as material utilization	MJ	4.09E+01	0.00E+00	0.00E+00	0.00E+00	0.00E+00	0.00E+00	0.00E+00		
SM	Use of secondary material	kg	0.00E+00								
RSF	Use of renewable secondary fuels	MJ	0.00E+00								
NRSF	Use of nonrenewable secondary fuels	MJ	0.00E+00								
RE	Energy recovered from disposed waste	MJ	0.00E+00								
FW	Use of net fresh water	m³	5.77E-02	0.00E+00	5.28E-03	0.00E+00	0.00E+00	0.00E+00	2.05E-04		

GAF EverGuard® TPO Fleece-Back Membrane

Single Ply Roofing Membrane (TPO)

GAF NSF

According to ISO 14025, ISO 14044, and ISO 21930:2017

Results below contain the output flows and wastes throughout the life cycle of the product.

Output Flows	Output Flows and Waste Categories											
Parameter	Parameter	Unit	A1-A3	A4	A5	C1	C2	C3	C4			
HWD	Hazardous waste disposed	kg	6.80E-06	0.00E+00	9.76E-10	0.00E+00	0.00E+00	0.00E+00	4.15E-11			
NHWD	Non-hazardous waste disposed	kg	3.16E-01	0.00E+00	5.29E-02	0.00E+00	0.00E+00	0.00E+00	1.53E+00			
HLRW	High-level radioactive waste	kg	0.00E+00									
ILLRW	Intermediate- and low-level radioactive waste	kg	2.33E-03	0.00E+00	3.45E-04	0.00E+00	0.00E+00	0.00E+00	9.75E-06			
CRU	Components for re-use	kg	0.00E+00									
MR	Materials for recycling	kg	4.31E-03	0.00E+00	0.00E+00	0.00E+00	0.00E+00	0.00E+00	0.00E+00			
MER	Materials for energy recovery	kg	0.00E+00									
EE	Recovered energy exported from system	MJ	0.00E+00									

*All use phase and disposal stages have been considered and only those with non-zero values have been reported

Results below contain direct greenhouse gas emissions and removals throughout the life cycle of the product.

arbon Emis	sions and Removals								
Parameter	Parameter	Unit	A1-A3	A4	A5	C1	C2	C3	C4
BCRP	Biogenic Carbon Removal from Product	kg CO ₂	0.00E+00						
BCEP	Biogenic Carbon Emissions from Product	kg CO ₂	0.00E+00						
BCRK	Biogenic Carbon Removal from Packaging	kg CO ₂	1.23E-01	0.00E+00	0.00E+00	0.00E+00	0.00E+00	0.00E+00	0.00E+00
BCEK	Biogenic Carbon Emissions from Packaging	kg CO ₂	0.00E+00	0.00E+00	1.23E-01	0.00E+00	0.00E+00	0.00E+00	0.00E+00
BCEW	Biogenic Carbon Emissions from Combustion of Waste from Renewable Sources Used in Production Process	kg CO ₂	0.00E+00						
CCE	Calcination Carbon Emissions	kg CO ₂	0.00E+00						
CCR	Carbonation Carbon Removal	kg CO ₂	0.00E+00						
CWNR	Carbon Emissions from Combustion of Waste from Non- renewable Sources Used in Production Process	kg CO ₂	0.00E+00						

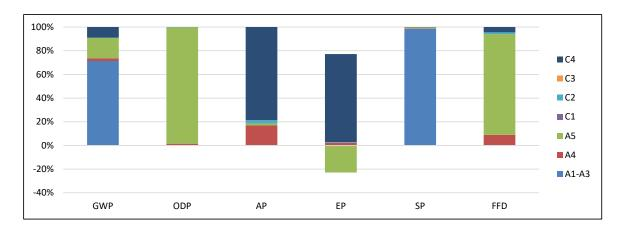
GAF EverGuard® TPO Fleece-Back Membrane



Single Ply Roofing Membrane (TPO)

LCA Interpretation for the EverGuard® TPO Fleece-Back 60-mil Membrane

The production life cycle stage (A1-A3) dominates the impacts across all impact categories. This is due to the upstream production of materials used in the product, along with natural gas use in the manufacturing of the product. The end-of-life disposal stage (C4) has significant impact in global warming potential, acidification, and eutrophication due to the 100% landfill assumption.



Emerging LCA impact categories and inventory items are still under development and can have high levels of uncertainty that preclude international acceptance pending further development. Use caution when interpreting data in these categories:

- renewable primary energy resources as energy (fuel), (RPRE);
- renewable primary resources as material, (RPRM);
- non-renewable primary resources as energy (fuel) ,(NRPRE);
- non-renewable primary resources as material (NRPRM);
- secondary materials (SM);
- renewable secondary fuels (RSF);
- non-renewable secondary fuels (NRSF);
- recovered energy (RE);
- abiotic depletion potential for non-fossil mineral resources (ADPelements).
- land use related impacts, for example on biodiversity and/or soil fertility;
- toxicological aspects;
- emissions from land use change [GWP 100 (land-use change)];
- hazardous waste disposed;
- non-hazardous waste disposed;
- high-level radioactive waste;
- intermediate and low-level radioactive waste;
- components for reuse;
- materials for recycling;
- materials for energy recovery; and
- recovered energy exported from the product system.

GAF EverGuard® TPO Fleece-Back Membrane

Single Ply Roofing Membrane (TPO)

LCA Results for the EverGuard® TPO Fleece-Back 80-mil Membrane

Results shown below were calculated using TRACI 2.1 Methodology.

TRACI 2.1 Imp	TRACI 2.1 Impact Assessment										
Parameter	Parameter	Unit	A1-A3	A4	A5	C1	C2	C3	C4		
GWP	Global warming potential	kg CO ₂ -Eq.	6.50E+00	2.09E-01	1.18E+00	0.00E+00	3.47E-02	0.00E+00	8.07E-01		
ODP	Depletion potential of the stratospheric ozone layer	kg CFC-11 Eq.	0.00E+00	7.89E-12	3.93E-10	0.00E+00	1.31E-12	0.00E+00	3.12E-15		
AP	Acidification potential for air emissions	kg SO ₂ -Eq.	0.00E+00	1.25E-03	9.70E-05	0.00E+00	2.08E-04	0.00E+00	5.87E-03		
EP	Eutrophication potential	kg N-Eq.	0.00E+00	6.94E-05	-5.22E-04	0.00E+00	1.15E-05	0.00E+00	2.24E-03		
SP	Smog formation potential	kg O ₃ -Eq.	6.64E+00	3.45E-02	3.21E-02	0.00E+00	5.73E-03	0.00E+00	1.57E-02		
FFD	Fossil Fuel Depletion	MJ-surplus	1.59E-11	3.69E-01	2.67E+00	0.00E+00	6.13E-02	0.00E+00	1.86E-01		

*All use phase and disposal stages have been considered and only those with non-zero values have been reported

Results shown below were calculated using CML 2001 - April 2013 Methodology.

CML 4.1 Impact Assessment										
Parameter	Parameter	Unit	A1-A3	A4	A5	C1	C2	C3	C4	
GWP	Global warming potential	kg CO ₂ -Eq.	6.43E+00	2.09E-01	1.19E+00	0.00E+00	3.48E-02	0.00E+00	1.11E+00	
ODP	Depletion potential of the stratospheric ozone layer	kg CFC-11 Eq.	8.05E-12	7.88E-12	3.94E-10	0.00E+00	1.31E-12	0.00E+00	1.82E-13	
AP	Acidification potential for air emissions	kg SO ₂ -Eq.	1.59E-02	1.03E-03	1.75E-03	0.00E+00	1.71E-04	0.00E+00	2.18E-03	
EP	Eutrophication potential	kg(PO ₄) ³ -Eq.	2.01E-03	1.83E-04	1.33E-04	0.00E+00	3.05E-05	0.00E+00	2.72E-03	
POCP	Formation potential of tropospheric ozone photochemical oxidants	kg ethane-Eq.	1.92E-03	1.20E-04	2.84E-04	0.00E+00	2.00E-05	0.00E+00	5.36E-04	
ADPE	Abiotic depletion potential for non- fossil resources	kg Sb-Eq.	1.60E-05	8.67E-11	3.23E-06	0.00E+00	1.44E-11	0.00E+00	4.36E-08	
ADPF	Abiotic depletion potential for fossil resources	MJ	1.50E+02	2.66E+00	2.15E+01	0.00E+00	4.42E-01	0.00E+00	1.44E+00	

*All use phase and disposal stages have been considered and only those with non-zero values have been reported

Results below contain the resource use throughout the life cycle of the product.

Resource Us	Resource Use										
Parameter	Parameter	Unit	A1-A3	A4	A5	C1	C2	C3	C4		
RPR_E	Renewable primary energy as energy carrier	MJ	5.76E+00	0.00E+00	8.34E-01	0.00E+00	0.00E+00	0.00E+00	1.20E-01		
RPR_{M}	Renewable primary energy resources as material utilization	MJ	1.12E+00	0.00E+00	0.00E+00	0.00E+00	0.00E+00	0.00E+00	0.00E+00		
NRPR _E	Nonrenewable primary energy as energy carrier	MJ	7.74E+01	2.33E+00	2.24E+01	0.00E+00	3.87E-01	0.00E+00	1.27E+00		
$NRPR_{M}$	Nonrenewable primary energy as material utilization	MJ	5.76E+01	0.00E+00	0.00E+00	0.00E+00	0.00E+00	0.00E+00	0.00E+00		
SM	Use of secondary material	kg	0.00E+00								
RSF	Use of renewable secondary fuels	MJ	0.00E+00								
NRSF	Use of nonrenewable secondary fuels	MJ	0.00E+00								
RE	Energy recovered from disposed waste	MJ	0.00E+00								
FW	Use of net fresh water	m³	8.09E-02	0.00E+00	5.28E-03	0.00E+00	0.00E+00	0.00E+00	2.84E-04		

*All use phase and disposal stages have been considered and only those with non-zero values have been reported

According to ISO 14025, ISO 14044, and ISO 21930:2017

GAF EverGuard® TPO Fleece-Back Membrane

Single Ply Roofing Membrane (TPO)

GAF NSF. Certifie Environme Product Deci According to ISO 14025, ISO 14044, and ISO 21930:2017

Results below contain the output flows and wastes throughout the life cycle of the product.

Output Flows	Output Flows and Waste Categories										
Parameter	Parameter	Unit	A1-A3	A4	A5	C1	C2	C3	C4		
HWD	Hazardous waste disposed	kg	9.59E-06	0.00E+00	9.76E-10	0.00E+00	0.00E+00	0.00E+00	5.47E-11		
NHWD	Non-hazardous waste disposed	kg	4.40E-01	0.00E+00	5.29E-02	0.00E+00	0.00E+00	0.00E+00	2.02E+00		
HLRW	High-level radioactive waste	kg	0.00E+00								
ILLRW	Intermediate- and low-level radioactive waste	kg	3.15E-03	0.00E+00	3.45E-04	0.00E+00	0.00E+00	0.00E+00	1.29E-05		
CRU	Components for re-use	kg	0.00E+00								
MR	Materials for recycling	kg	5.96E-03	0.00E+00	0.00E+00	0.00E+00	0.00E+00	0.00E+00	0.00E+00		
MER	Materials for energy recovery	kg	0.00E+00								
EE	Recovered energy exported from system	MJ	0.00E+00								

*All use phase and disposal stages have been considered and only those with non-zero values have been reported

Results below contain direct greenhouse gas emissions and removals throughout the life cycle of the product.

arbon Emissions and Removals									
Parameter	Parameter	Unit	A1-A3	A4	A5	C1	C2	C3	C4
BCRP	Biogenic Carbon Removal from Product	kg CO ₂	0.00E+00						
BCEP	Biogenic Carbon Emissions from Product	kg CO ₂	0.00E+00						
BCRK	Biogenic Carbon Removal from Packaging	kg CO ₂	1.23E-01	0.00E+00	0.00E+00	0.00E+00	0.00E+00	0.00E+00	0.00E+00
BCEK	Biogenic Carbon Emissions from Packaging	kg CO ₂	0.00E+00	0.00E+00	1.23E-01	0.00E+00	0.00E+00	0.00E+00	0.00E+00
BCEW	Biogenic Carbon Emissions from Combustion of Waste from Renewable Sources Used in Production Process	kg $\rm CO_2$	0.00E+00	0.00E+00	0.00E+00	0.00E+00	0.00E+00	0.00E+00	0.00E+0
CCE	Calcination Carbon Emissions	kg CO ₂	0.00E+00	0.00E+00	0.00E+00	0.00E+00	0.00E+00	0.00E+00	0.00E+0
CCR	Carbonation Carbon Removal	kg CO ₂	0.00E+00	0.00E+00	0.00E+00	0.00E+00	0.00E+00	0.00E+00	0.00E+0
CWNR	Carbon Emissions from Combustion of Waste from Non- renewable Sources Used in Production Process	kg CO_2	0.00E+00	0.00E+00	0.00E+00	0.00E+00	0.00E+00	0.00E+00	0.00E+0

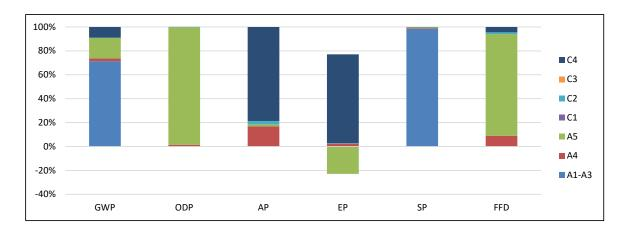
GAF EverGuard® TPO Fleece-Back Membrane



Single Ply Roofing Membrane (TPO)

LCA Interpretation for the EverGuard® TPO Fleece-Back 80-mil Membrane

The production life cycle stage (A1-A3) dominates the impacts across all impact categories. This is due to the upstream production of materials used in the product, along with natural gas use in the manufacturing of the product. The end-of-life disposal stage (C4) has significant impact in global warming potential, acidification, and eutrophication due to the 100% landfill assumption.



Emerging LCA impact categories and inventory items are still under development and can have high levels of uncertainty that preclude international acceptance pending further development. Use caution when interpreting data in these categories:

- renewable primary energy resources as energy (fuel), (RPRE);
- renewable primary resources as material, (RPRM);
- non-renewable primary resources as energy (fuel) ,(NRPRE);
- non-renewable primary resources as material (NRPRM);
- secondary materials (SM);
- renewable secondary fuels (RSF);
- non-renewable secondary fuels (NRSF);
- recovered energy (RE);
- abiotic depletion potential for non-fossil mineral resources (ADPelements).
- land use related impacts, for example on biodiversity and/or soil fertility;
- toxicological aspects;
- emissions from land use change [GWP 100 (land-use change)];
- hazardous waste disposed;
- non-hazardous waste disposed;
- high-level radioactive waste;
- intermediate and low-level radioactive waste;
- components for reuse;
- materials for recycling;
- materials for energy recovery; and
- recovered energy exported from the product system.

GAF EverGuard® TPO Fleece-Back Membrane

Single Ply Roofing Membrane (TPO)

Additional Environmental Information

GAF NSF Certified Environmental Product Declaration wewners

According to ISO 14025, ISO 14044, and ISO 21930:2017

Environmental and Health During Manufacturing

During the manufacturing of EverGuard® TPO Fleece-Back Membrane, all legal regulations regarding emissions to air, wastewater discharge, solid waste disposal and noise emissions are followed.

Environmental and Health During Installation

There is no harmful emissive potential. No damage to health or impairment is expected under normal use corresponding to the intended use of the product.

Extraordinary Effects

Fire

Resistance by the roofing system to fire applied to the exterior roof surface is important. Typically, a UL Class B or C rating is required by building code. Also, depending on the use and size of the building and the construction type, fire resistance to fire originating from within the building may be required. This is normally expressed in the form of hourly ratings, and usually requires the use of a specialized roof assembly. Refer to current EverGuard® listings in the appropriate UL directory to verify roof assembly requirements for specific fire ratings.

Water

No environmental impacts are expected due to water exposure of properly installed EverGuard® TPO Fleece-Back Membrane.

Mechanical Destruction

EverGuard® TPO Fleece-Back Membrane has excellent mechanical strength. The breaking strength and elongation at break performance are measured by ASTM D751.

Delayed Emissions

Global warming potential is calculated using the TRACI 2.1 and CML 4.1 impact assessment methodologies. Delayed emissions are not considered.

Environmental Activities and Certifications

N/A

Further Information

GAF 1 Campus Drive Parsippany, NJ 07054

GAF EverGuard® TPO Fleece-Back Membrane

Single Ply Roofing Membrane (TPO)



References

- PCR	NSF International: Product Category Rule for Environmental Product Declarations for Single Ply Roofing Membranes, Version 2, Issued 2019
- LCA for Experts	Sphera LCA for Experts (v.10.6).
- ISO 14025	ISO 14025:2011-10, Environmental labels and declarations — Type III environmental declarations — Principles and procedures.
- ISO 14040	ISO 14040:2009-11, Environmental management — Life cycle assessment — Principles and framework.
- ISO 14044	ISO 14044:2006-10, Environmental management — Life cycle assessment — Requirements and guidelines.
- ISO 21930: 2017	ISO 21930:2017, Sustainability in buildings and civil engineering works - Core rules for environmental product declarations of construction products and services.
- EN 15804	EN 15804:2012-04: Sustainability of construction works — Environmental Product Declarations — Core rules for the product category of construction product
- NSF International	NSF Program Operator Rules, NSF International – National Center for Sustainability Standards, 2015
Characterization Method	IPPC. 2014. Climate Change 2013. The Physical Science Basis. Cambridge University Press. (http://www.ipcc.ch/report/ar5/wg1/).
- Characterization Method	Hauschild M.Z., & Wenzel H. Environmental Assessment of Products. Springer, US, Vol. 2, 1998.
Characterization Method	Heijungs R., Guinée J.B., Huppes G., Lankreijer R.M., Udo de Haes H.A., Wegener Sleeswijk A. Environmental Life Cycle Assessment of Products: Guide and Backgrounds. CML. Leiden University, Leiden, 1992.
Characterization - Method	Jenkin M.E., & Hayman G.D. Photochemical ozone creation potentials for oxygenated volatile organic compounds: sensitivity to variations in kinetic and mechanistic parameters. Atmospheric Environment. 1999, 33 (8) pp. 1275-1293.
- Characterization - Method	WMO. 1999. Scientific Assessment of Ozone Depletion: 1998, World Meteorological Organization Global Ozone

GAF EverGuard® TPO Fleece-Back Membrane Single Ply Roofing Membrane (TPO)

Contact Information

Study Commissioner



GAF Aly Perez Product Sustainability Specialist 1 Campus Drive Parsippany, NJ 07054 alyson.perez@gaf.com GAL

NSE

According to

ISO 14025, ISO 14044, and ISO 21930:2017

LCA Practitioner



Sustainable Solutions Corporation 155 Railroad Plaza, Suite 203 Royersford, PA 19468 USA (+1) 610 569-1047 info@sustainablesolutionscorporation.com www.sustainablesolutionscorporation.com