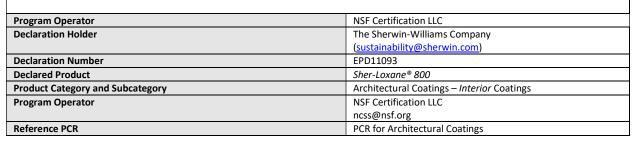


Environmental Product Declaration – Sher-Loxane® 800¹

High solids, high build, low VOC isocyanate free, polysiloxane finish coating designed to protect steel and concrete in aggressive environments. Suitable for use as a self-priming interior finish system for interior exposed, UV environments. Suitable for use in a multi-coat system as a UV stable, high-performance finish coat for interior exposed to UV and exterior exposed environments including coastal, urban and industrial atmospheres. For additional information, please visit <u>www.sherwin.com</u>.

The product image to the right is an example of one of the formulas covered by the EPD. A list of all relevant Sher-Loxane[®] formulas is shown in Table 1 on page 2 of the EPD.



Certified Environmental

Product Declaration

Date of Issue	5/28/25
Period of Validity	5 Years

Contents of the Declaration	 Product definition and material characteristics
	 Overview of manufacturing process
	 Information about in-use conditions
	 Life cycle assessment results
	 Testing verifications

The PCR review was conducted by	Thomas P. Gloria, Ph. D.
	Industrial Ecology Consultants
	t.gloria@industrial-ecology.com

This EPD was independently verified by NSF Certification LLC in accordance with ISO 21930 and ISO 14025. □ Internal ☑ External	Jack Geibig – EcoForm <u>igeibig@ecoform.com</u>	Jack Heiling
This life cycle assessment was independently verified in accordance with ISO 14044 and the reference PCR by	Jack Geibig – EcoForm igeibig@ecoform.com	Jack Heiling

Functional Unit:	1m ² of covered and protected substrate for a period of 60 years (the assumed average lifetime of a building)		
LCA Software Used	LCA for Experts (Most Recent Version)		
Market-Based Lifetime Used in Assessment	Interior - 5 years, Exterior – 10 years		
Design Lifetime Used in Assessment	Interior - 15 years, Exterior – 20 years		
Test Methods Used to Calculate Design Life	ASTM D 4587, ASTM D 4587, ASTM D 5402, ASTM D 4541, ASTM D 3359, ASTM D 1640, ASTM D 4060, ASTM D 522, ASTM D 870, ASTM D2794		
Estimated Amount of Colorant	Varies (see Table 3)		
Data Quality Assessment Score	Very Good		
Manufacturing Location(s)	Various Plants Throughout the United States		

¹ In order to support comparative assertions, this EPD meets all comparability requirements stated in ISO 14025:2006. However, differences in certain assumptions, data quality, and variability between LCA data sets may still exist. As such, caution should be exercised when evaluating EPDs from different manufacturers, as the EPD results may not be entirely comparable. Any EPD comparison must be carried out at the building level per ISO 21930 guidelines. The results of this EPD reflect an average performance by the product and its actual impacts may vary on a case-to-case basis.



Product Definition:

Sher-Loxane[®] is a family of interior architectural coatings manufactured by The Sherwin-Williams Company, headquartered in Cleveland, Ohio. *Sher-Loxane*[®] is manufactured in a number of Sherwin-Williams facilities across the United States. These coatings are designed to cover and protect architectural surfaces such as walls and ceilings. For information about specific products, please visit <u>www.sherwin-williams.com</u>.

Product Classification and Description:

The *Sher-Loxane*[®] products listed below are included within this assessment. The primary differences between these products are base types. Formula B80V500 is mixed with each of the other formulas in a ratio of 4:1 (base:B80V500) to harden the product. For information on other attributes of each of the specific formulations, please visit <u>www.sherwin-williams.com</u>.

Product Number	<u>Sheen</u>	Base	Base Type as Defined by PCR
B80W501	Gloss	Extra White	Tintable White
B80T504	Gloss	Ultradeep	Ultra Deep Base
B80W551	Semi-Gloss	Extra White	Tintable White
B80WT554	Semi-Gloss	Ultradeep	Ultra Deep Base
B80V500	-	HARDENER	-

Under the Product Category Rule (PCR) for Architectural Coatings, *Sher-Loxane®* falls under the following heading:

• "a decorative or protective paint or coating that is formulated for interior or exterior architectural substrates including, but not limited to: drywall, stucco, wood, metal, concrete, and masonry."

Architectural coatings are manufactured in a way similar to other paint and coating products. Raw materials are manually added in appropriate quantities into a high-speed disperser which are mixed. The product is then moved via compressed air or gravity and filled into containers and transported to the distribution center and finally to the point of sale. A customer travels to the store to purchase the product and transports the coating to the site where it is applied. The applied coating adheres to the substrate where it remains until the substrate is disposed. Any unused coating will be disposed as well. Because the functional unit mandates a 60-year product life, multiple repaints were necessary and were accounted for by the LCA models.



The typical composition of *Sher-Loxane*[®] coating is shown by % weight below.

- Water (0%)
- Resin (60%-75%)
- Extender Pigments (20%-30%)
- Titanium Dioxide (0%-20%)
- Additives (5%-10%)

Table 2. List of Hazardous ingredients in *Sher-Loxane®* formulas.

Ingredient	Percentage	CAS #
1,2,4-Trimethylbenzene	≤0.3	95-63-6
Amorphous Silica	≤3	7631-86-9
Bis(pentamethyl-4-piperidyl)sebacate	≤3	41556-26-7
Crystalline Silica, respirable powder	≤1	14808-60-7
Dibutyltin Dilaurate	≤10	77-58-7
Epoxy Polymer	≥25 - ≤50	30583-72-3
Heavy Aliphatic Solvent	≤0.3	64742-82-1
Light Aromatic Hydrocarbons	≤1	64742-95-6
Methyl pentamethylpiperidyl sebacate	≤1	82919-37-7
Polycarboxylic acid ester	≤1	91001-64-8
Titanium Dioxide	≥25 - ≤50	13463-67-7
Toluene	≤0.3	108-88-3
Triethyoxysilyl Propylamine	≥90	919-30-2
trimethylbenzene	≤0.3	25551-13-7
Wollastonite	≥25 - ≤50	13983-17-0

Note that these ingredients may only appear in as little as a single formula to all formulas within the *Sher-Loxane®* product line.

Other than the materials listed above in Table 2, there are no additional ingredients present which, within the current knowledge of the supplier and in the concentrations applicable, are classified as hazardous to health or the environment and hence require reporting under the Global Harmonized Standard. The ranges reflect that many of these materials may only appear in one or two bases across the entire product line. For additional information about product hazards, please refer to the Safety Data Sheet for the specific *Sher-Loxane*[®] formula available on <u>www.sherwin-williams.com</u>.

About Sherwin-Williams:

For more than 150 years, Sherwin-Williams has provided contractors, builders, property managers, architects and designers with the trusted products they need to build their business and satisfy customers. *Sher-Loxane® 800* is just one more way we bring you industry-leading paint technology — innovation you can pass on to your customers. Plus, with more than 4,000 stores and 2,400 sales representatives across North America, personal service and expert advice is always available near



jobsites. Find out more about *Sher-Loxane®* at your nearest Sherwin-Williams store or to have a sales representative contact you, call 800-524-5979.

Definitions:

Acronyms & Abbreviated Terms:

- ACA: American Coating Association
- **ASTM**: A standards development organization that serves as an open forum for the development of international standards. ASTM methods are industry-recognized and approved test methodologies for demonstrating the durability of an architectural coating in the United States.
- **ecoinvent:** a life cycle database that contains international industrial life cycle inventory data on energy supply, resource extraction, material supply, chemicals, metals, agriculture, waste management services, and transport services.
- **EPA WARM model**: Unite States Environmental Protection Agency Waste Reduction Model.
- **EPD**: Environmental Product Declaration. EPDs are form of as Type III environmental declarations under ISO 14025. They are the summary document of data collected in the LCA as specified by a relevant PCR. EPDs can enable comparison between products if the underlying studies and assumptions are similar.
- LCA for Experts: Created by Sphera. Managed LCA Content are LCA databases that contain ready-to-use Life Cycle Inventory profiles.
- LCA: Life Cycle Assessment or Analysis. A technique to assess environmental impacts associated with all the stages of a product's life from cradle to grave (i.e., from raw material extraction through materials processing, manufacture, distribution, use, repair and maintenance, and disposal or recycling).
- NCSS: NSF International's National Center for Sustainability Standards
- **PCR**: Product Category Rule. A PCR defines the rules and requirements for creating EPDs of a certain product category.
- **TRACI**: Tool for the Reduction and Assessment of Chemical and Other Environmental Impacts.

Terminology:

- Architectural coating: a coating recommended for field application to stationary structures or their appurtenances at the site of installation, to portable buildings, to pavements, or to curbs. For purposes of this PCR an 'architectural coating' does not include adhesives and coatings for shop applications or original equipment manufacturing, nor does it include coatings solely for application to non-stationary structures, such as airplanes, ships, boats, and railcars. *Please see the product category requirements in Section 1.1 of the PCR.*
- **Biologic growth or bio deterioration:** any undesirable change in material properties brought about by the activities of microorganisms.
- **Blistering**: the formation of dome shaped hollow projections in paints or varnish films resulting from the local loss of adhesion and lifting of the film from the surface or coating.



- **Burnish resistance**: the resistance of a coating to an increase in gloss or sheen due to polishing or rubbing.
- **Design life**: The estimated lifetime of a coating based solely on its hiding and performance characteristics determined by results in certain ASTM durability tests.
- **Durability**: the degree to which coatings can withstand the destructive effect of the conditions to which they are subjected and how long they retain an acceptable appearance and continue to protect the substrate.
- **Erosion:** the wearing away of the top coating of a painted surface e.g., by chalking, or by the abrasive action of windborne particles of grit, which may result in exposure of the underlying surface. The degree of resistance is dependent on the amount of coating retained.
- **Flaking/Peeling**: the phenomenon manifested in paint films by the actual detachment of pieces of the film itself either from its substrate or from paint previously applied. Peeling can be considered as an aggravated form of flaking. It is frequently due to the collection of moisture beneath the film.
- **Gloss:** a value of specular reflection which is often used to categorize certain types of paints.
- **Intermediate processing**: the conversion of raw materials to intermediates (e.g. titanium dioxide ore into titanium dioxide pigment, etc.).
- **Market-based life:** The estimated lifetime of a coating based off the actual use pattern of the product type. In this instance, a repaint may occur before the coating fails.
- **Pigment:** the material(s) that give a coating its color.
- **Primary materials**: resources extracted from nature. Examples include titanium dioxide ore, crude oil, etc. that are used to create basic materials used in the production of architectural coatings (e.g., titanium dioxide).
- **Resin/Binder:** acts as the glue or adhesive to adhere the coating to the substrate.
- **Scrubbability or scrub resistance:** the ability of a coating to resist being worn away or to maintain its original appearance when rubbed repetitively with an abrasive material.
- **Secondary materials**: recovered, reclaimed, or recycled content that is used to create basic materials to be used in the production of architectural coatings.
- **Washability:** the ease with which the dirt can be removed from a paint surface by washing; also refers to the ability of the coating to withstand washing without removal or substantial damage.



Underlying Life Cycle Assessment Methodology:

Functional Unit:

Per the reference PCR, the functional unit for the study was covering and protecting 1m² of substrate for a period of 60 years (the assumed lifetime of a building). The product has no additional functionalities beyond what is stated by the functional unit.

In the reference PCR, product life for interior architectural coatings was calculated both in terms of a typical market life (5 years) and a technical life (either 3, 7, or 15 years) depending on performance in certain durability tests/methodologies prescribed in the reference PCR). Unfortunately, the durability test methodologies are not adequate for this coating.

Sher-Loxane[®] has been extensively tested by Sherwin Williams internally and by the Cal Trans Materials Engineering and Testing Services. The performance tests measured UV stability, flexibility, adhesion, abrasion resistance, and direct immersion water resistance. In order to determine the design life of the *Sher-Loxane*[®] formulas, the durability test methodologies shown in Table 3 were utilized. *Sher-Loxane*[®] has an expected design life of life of building if used inside or 30 years outside years based on testing. In accordance with the PCR, the high quality technical life was selected as the best match.

Test / Requirement	Result
Accelerated Weathering	Pass, Color change in ∆E*
(ASTM D 4587, Cycle 2), 4,000 Hrs	0.71 change at 5000 hours
Color Retention per ASTM D 2244	
(Color change in ΔE*) = <2.0	
Accelerated Weathering	Pass, Gloss reduction
(ASTM D 4587, Cycle 2), 4,000 Hrs	18% gloss reduction at 5000 hours
Maximum Gloss Reduction from Original Reading	
Per ASTM D 523 = 30%`	
Solvent Resistance	Pass
(ASTM D 5402)	
100 double rubs with MEK	
No visible topcoat on cloth, No softening	
	Dees Adhesies
Adhesion to primed steel (ASTM D 4541 , Type 111 , IV or V)	Pass, Adhesion
725 psi, min	3,494 psi
Adhesion to galvanized steel (ASTM D 3359, Procedure A, surface cleaned per	Pass
SSPC-SP 1 and primed with manufacturer's recommended galvanized surface	rass
primer)	
princi j	
Minimum 4 A	
Dry-Through (or Dry-To-Handle) Time (ASTM D 1640)	Pass
	1 435
8 hours maximum	

Table 3. Testing Completed and Results



Abrasion Resistance (ASTM D 4060), 1000 cycles, CS17 wheel , 1 Kg load	Pass, Abrasion resistance 0.119 g lost
Mandrel Bend (ASTM D 522, Method B), 5 mils dry film applied to abraded steel plate	Pass, Mandrel Bend
No cracking on 1" mandrel	180°, 1/8″ Mandrel
Water Resistance (ASTM D 870), 125µm dry film on primed steel, cured 7 days.	Pass
No change in color or gloss after 7 days. Adhesion greater than 600 psi after 48	No color or gloss change
hours recovery	Adhesion average 1989 psi
Direct Impact Resistance (ASTM D2794)	56 in-lbs

Based on the durability test results, the appropriate quality levels and coating quantities were derived for each *Sher-Loxane*[®] formula. This is consistent with the reference PCR. Table 4 includes the combination of both the base and hardener to create the completed *Sher-Loxane*[®] product.

Formula	Quality Level	Technical Lifetime	Market Lifetime	Technical Lifetime Quantity Needed (kg)	Market Lifetime Quantity Needed (kg)	Technical Lifetime Tint Needed (g)	Market Lifetime Tint Needed (g)
B80T504 (interior)	high	15	5	0.01	0.04	2.05	6.16
B80W501 (interior)	high	15	5	0.02	0.05	0.49	1.46
B80W551 (interior)	high	15	5	0.01	0.04	0.45	1.34
B80T554 (interior)	high	15	5	0.01	0.04	1.97	5.92
B80T504 (exterior)	high	20	10	0.01	0.02	1.54	3.08
B80W501 (exterior)	high	20	10	0.01	0.03	0.36	0.73
B80W551 (exterior)	high	20	10	0.01	0.02	0.34	0.67
B80T554 (exterior)	high	20	10	0.01	0.02	1.48	2.96

Table 4. Formula Lifetimes and Quantity of Coating Needed to Satisfy Functional Unit

Tinting:

As stated in the reference PCR, the tint/colorant inventory was taken from Sphera carbon black pigment data in the appropriate quantity specified by the type of coating base for that *Sher-Loxane®* formula. The amount of colorant needed for each formula is shown in Table 3 above.

The impact of the tint is included in the overall LCIA results but is not reported individually since it is not a differentiator between formulas or the eventual EPDs.



Allocation Rules:

In accordance with the reference PCR, allocation was avoided whenever possible, however if allocation could not be avoided, the following hierarchy of allocation methods was utilized:

- Mass, or other biophysical relationship; and
- Economic value.

In the LCA models, mass allocation was ONLY used during packaging and end of life-stages.

Treatment of Biogenic Carbon:

In accordance with the reference PCR, global warming values were calculated and presented both including and excluding biogenic carbon.



System Boundary:

This LCA included all relevant steps in the coating manufacturing process as described by the reference PCR. The system boundary began with the extraction of raw materials to be used in the *Sher-Loxane*[®] coating and its formulas are manufactured in a way similar to other architectural paint and coating products. The raw materials are manually added in appropriate quantities into a high-speed disperser which are mixed. The product is then moved via compressed air or gravity and filled into containers and shipped to a distribution center and then to the point of sale. A customer travels to the store to purchase the product and transports the coating to the site where it is applied. The applied coating (combination of base and hardener) adheres to the substrate where it remains until the substrate is disposed. Any unused coating will be disposed by the customer as well. Because the functional unit mandates a 60-year product life, multiple repaints were necessary and were accounted for by the LCA models. The system boundary ends with the end-of-life stage. This can be seen in Figure 1, below.

As described in the reference PCR, the following items were excluded from the assessment and they were expected to not substantially affect the results.

- personnel impacts;
- research and development activities;
- business travel;
- any secondary packaging (pallets, for example);
- all point of sale infrastructure; and
- the coating applicator.



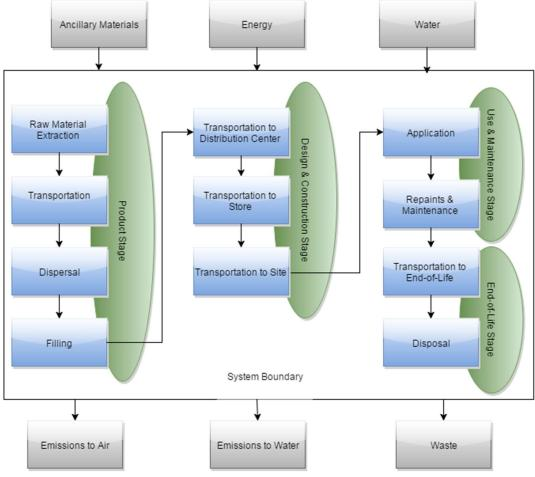


Figure 1. Diagram of System Boundary for the EPD.

Cut-Off Rules:

The cut-off rules prescribed by the reference PCR required a minimum of 95% of the total mass, energy, and environmental relevance be captured by the LCA models. All formulas were modeled to at least *99.99%* of their material content by weight. No significant flows were excluded from the LCA models and the 5% threshold prescribed by the PCR was not exceeded.



Data Sources & Quality:

When primary data was unavailable, data was taken from either Sphera, ecoinvent, or CEPE's coating industry life cycle inventory. The data from Sphera and ecoinvent are widely accepted by the LCA community and the CEPE database has been built using those databases as a foundation. A brief description of these databases is below:

Database	Comments
Sherwin-Williams	Primary source data taken as an average monthly value over a 12- month average of 2019 relevant facilities operation metrics.
Sphera Managed LCA Content	DB Version 10.0.0
ecoinvent	Version 3.3 – Most recent version available in GaBi.
CEPE LCI	Most recent version of industry LCI. Last updated in 2020. Made up of refined data from thinkstep and ecoinvent so that it is more representative of coating manufacturing. Primarily limited to EU data, although some processes are global.

Table 5. Overview of Databases used in LCA Models.

Precision and Completeness:

Annual averages from the 2019 calendar year of primary data was used for all gate-gate processes and the most representative inventories were selected for all processes outside of Sherwin-Williams' direct operational control. Secondary data was primarily drawn from the most recent LCA for Experts and ecoinvent databases and CEPE's coating life cycle inventory. All of these databases were assessed in terms of overall completeness.

Assumptions relating to application and disposal were conformant with the reference PCR. All data used in the LCA models was less than five years old. Pigment data was taken from ecoinvent and resin data was taken from primary sources and LCA for Experts databases.

Consistency and Reproducibility:

In order to ensure consistency, primary source data was used for all gate-to-gate processes in coating manufacturing. All other secondary data were applied consistently and any modifications to the databases were documented in the LCA Report.

Reproducibility is possible using the LCIs documented in the LCA Report.

Temporal Coverage:

Primary data was collected from the manufacturing facilities from the 2019 calendar year. Secondary data reflected the most up-do-date versions of the LCA databases mentioned above.



Geographic Coverage:

Sher-Loxane[®] is manufactured by the Sherwin-Williams Company entirely within the United States. Given that the facilities making *Sher-Loxane*[®] are spread across the United States, the average US grid mix was used in the LCA models. *Sher-Loxane*[®] products are purchased, used, and the unused portions are disposed by the customer throughout North America.



Life Cycle Impact Assessment:

The purpose of the Life Cycle Impact Assessment (LCIA) is to show the link between the life cycle inventory results and potential environmental impacts. As such, these results are classified and characterized into several impact categories which are listed and described below. The TRACI 2.1 method was used and the LCIA results are formatted to be conformant with the PCR, which was based on ISO 21930. The TRACI method is widely accepted for use in the US and was developed by the US EPA.

Overview of LCA Imp	
Impact Category Name	Description of Impact Category
Global Warming Potential	"Global warming is an average increase in the temperature of the atmosphere near the Earth's surface and in the troposphere, which can contribute to changes in global climate patterns. Global warming can occur from a variety of causes, both natural and human induced. In common usage, "global warming" often refers to the warming that can occur as a result of increased emissions of greenhouse gases from human activities" (US Environmental Protection Agency 2008b). Biogenic carbon was both included and excluded in the analysis as stipulated by the PCR.
Ozone Depletion Potential	Ozone within the stratosphere provides protection from radiation, which can lead to increased frequency of skin cancers and cataracts in the human populations. Additionally, ozone has been documented to have effects on crops, other plants, marine life, and human-built materials. Substances which have been reported and linked to decreasing S-10637-OP-1-0 REVISION: 0 DATE: 6/22/2012 Page 13 24 Document ID: S-10637-OP-1-0 Date: 7/24/2012 the stratospheric ozone level are chlorofluorocarbons (CFCs) which are used as refrigerants, foam blowing agents, solvents, and halons which are used as fire extinguishing agents (US Environmental Protection Agency 2008j).
Acidification Potential	Acidification is the increasing concentration of hydrogen ion (H+) within a local environment. This can be the result of the addition of acids (e.g., nitric acid and sulfuric acid) into the environment, or by the addition of other substances (e.g., ammonia) which increase the acidity of the environment due to various chemical reactions and/or biological activity, or by natural circumstances such as the change in soil concentrations because of the growth of local plant species n (US Environmental Protection Agency 2008q).
Smog Formation Potential	Ground level ozone is created by various chemical reactions, which occur between nitrogen oxides (NOx) and volatile organic compounds (VOCs) in sunlight. Human health effects can result in a variety of respiratory issues including increasing symptoms of bronchitis, asthma, and emphysema. Permanent lung damage may result from prolonged exposure to ozone. Ecological impacts include damage to various ecosystems and crop damage. The primary sources of ozone precursors are motor vehicles, electric power utilities and industrial facilities (US Environmental Protection Agency 2008e).
Eutrophication Potential	Eutrophication is the "enrichment of an aquatic ecosystem with nutrients (nitrates, phosphates) that accelerate biological productivity (growth of algae and weeds) and an undesirable accumulation of algal biomass" (US Environmental Protection Agency 2008d).

Table 6. Overview of Impact Categories²

² See EPA TRACI References for Additional Details



Life Cycle Impact Assessment Results:

The LCA results are documented and grouped separately below into the following stages as defined by ISO 21930.

- Total Impact (across the entire cradle-grave lifecycle including tinting)
- Product Stage (Stage 1)
- Construction & Design Stage (Stage 2)
- Use & Maintenance Stage (Stage 3)
- End-Of-Life Stage (Stage 4)

No weighting or normalization was done to the results. At this time, it is not recommended to weight the results of the LCA or the subsequent EPD. It is important to remember that LCA results show potential and expected impacts and these should not be used as firm thresholds/indicators of safety and/or risk. As with all scientific processes, there is uncertainty within the calculation and measurement of all impact categories and care should be taken when interpreting the results.

Results:

The results of the LCA are shown in the tables below. LCIA results for each life cycle stage as defined by ISO 21930 are shown graphically in Figure 2.

	GWP Inc Bio Carb (kg CO2e)	GWP Exc Bio Carb (kg CO2e)	Acidification (kg SO2e)	Eutrophication (kg N e)	Ozone Depletion (kg CFC -11e)	Smog Formation (kg O3e)
B80T504 (interior)	23.04	23.01	0.07	2.95E-02	6.94E-06	6.94E-06
B80W501 (interior)	25.15	12.61	0.06	1.70E-02	4.25E-06	4.25E-06
B80W551 (interior)	23.80	11.93	0.06	1.62E-02	3.46E-06	3.46E-06
B80T554 (interior)	23.85	23.82	0.08	3.02E-02	7.07E-06	7.07E-06
B80T504 (exterior)	11.56	11.55	0.04	1.48E-02	3.47E-06	0.52
B80W501 (exterior)	12.62	12.61	0.06	1.70E-02	4.25E-06	4.25E-06
B80W551 (exterior)	11.94	11.93	0.06	1.62E-02	3.46E-06	3.46E-06
B80T554 (exterior)	11.96	23.01	0.07	2.95E-02	6.94E-06	6.94E-06

Table 7. LCA Results for Market Life Scenario.

Table 8. LCA Results for <u>Technical Life Scenario</u>.

	GWP Inc Bio Carb (kg CO2e)	GWP Exc Bio Carb (kg CO2e)	Acidification (kg SO2e)	Eutrophication (kg N e)	Ozone Depletion (kg CFC -11e)	Smog Formation (kg O3e)
B80T504 (interior)	7.73	7.72	0.02	9.85E-03	2.31E-06	0.35
B80W501 (interior)	8.44	8.44	0.04	1.13E-02	2.83E-06	0.42
B80W551 (interior)	7.99	7.98	0.04	1.08E-02	2.31E-06	0.39
B80T554 (interior)	8.00	7.99	0.03	1.01E-02	2.36E-06	0.36
B80T504 (exterior)	5.82	5.81	0.02	7.39E-03	1.74E-06	0.26
B80W501 (exterior)	6.35	6.35	0.03	8.48E-03	2.12E-06	0.31
B80W551 (exterior)	6.01	6.00	0.03	8.10E-03	1.73E-06	0.29






Figure 2. Impact Category Result Breakdown by ISO 21930 Stage for Average Sher-Loxane®Formulation.

Table 9. Energy, Resource, and Waste Results for Technical and Market Life Scenarios (Based on Average Sher-Loxane® Formulation).

(TECHNICAL LIFE)	TOTAL	Stage 1	Stage 2	Stage 3	Stage 4
Non-Renew. Energy (MJ)	37.72	2.96	0.00	-0.26	40.47
Use of Renewable Primary Energy (MJ)	0.18	0.01	0.00	0.00	0.19
Use of Non-Renew Mat. Resources (kg)	3.00	3.02	0.03	0.00	-0.04
Use of Renewable Mat. Resources (kg)	0.59	0.84	0.00	0.00	-0.25
Consumption of Freshwater (m3)	0.00	0.00	0.00	0.00	0.00
Hydro Power (MJ)	0.18	0.01	0.00	0.00	0.19
Fossil Energy (MJ)	35.57	2.94	0.00	-0.29	38.25
Nuclear Energy (MJ)	2.15	0.02	0.00	0.03	2.22
Other Energy (MJ)	0.00	0.00	0.00	0.00	0.00
Secondary Fuels (MJ)	0.00	0.00	0.00	0.00	0.00
Bio-Based energy (MJ)	0.00	0.00	0.00	0.00	0.00
Recycled Materials (kg)	0.00	0.00	0.00	0.00	0.00
Secondary Raw Materials (kg)	0.00	0.00	0.00	0.00	0.00
Non-Hazardous Waste	100%	N/A	N/A	N/A	N/A
Hazardous Waste	0%	N/A	N/A	N/A	N/A
<u>(MARKET LIFE)</u>	<u>Total</u>	Stage 1	Stage 2	Stage 3	Stage 4
Non-Renew. Energy (MJ)	56.77	53.86	3.19	0.00	-0.28
Use of Renewable Primary Energy (MJ)	0.52	0.53	0.01	0.00	-0.01
Use of Non-Renew Mat. Resources (kg)	0.10	0.13	0.00	0.00	-0.04
Use of Renewable Mat. Resources (kg)	11.09	11.36	0.00	0.00	-0.27
Consumption of Freshwater (m3)	0.03	0.03	0.00	0.00	0.00
Hydro Power (MJ)	0.38	0.37	0.01	0.00	0.00
Fossil Energy (MJ)	53.73	50.88	3.16	0.00	-0.31
Nuclear Energy (MJ)	3.04	2.98	0.03	0.00	0.03



Other Energy (MJ)	0.00	0.00	0.00	0.00	0.00
Secondary Fuels (MJ)	0.00	0.00	0.00	0.00	0.00
Bio-Based energy (MJ)	0.00	0.00	0.00	0.00	0.00
Recycled Materials (kg)	0.00	0.00	0.00	0.00	0.00
Secondary Raw Materials (kg)	0.00	0.00	0.00	0.00	0.00
Non-Hazardous Waste	100%	N/A	N/A	N/A	N/A
Hazardous Waste	0%	N/A	N/A	N/A	N/A

Specific resource metrics for a *Sher-Loxane*[®] formula are available upon request. These results were not reported in the EPD to maintain simplicity. Please contact <u>sustainability@sherwin.com</u> for the specific resource results for an individual *Sher-Loxane*[®] formula.



Interpretation:

For all *Sher-Loxane*[®] formulations, the raw materials were responsible for the largest environmental impact across all impact categories. Specifically, the pigments and resins were the most impactful raw materials. Manufacturing, packaging, use, and disposal were only responsible for a small percent of overall impact. Transportation impacts were significant for several impact categories, but still much smaller than those of the raw materials.

Since the raw materials were responsible for the largest chunk of the impact, product performance and durability were especially important. Within the *Sher-Loxane*[®] formulas, there is a range in how much coating is needed to satisfy the functional unit. This can mean that some formulas would need more material than others. A higher volume of coating needed would often result in higher impacts.

Oftentimes there was a significant difference between the amount of coating needed depending on if the market-based lifetime was used or the technical design life. Generally speaking, the longer a coating lasts, the better its environmental performance will be. Ultimately, the end-user should decide which lifetime is more appropriate for their decision-making.

Study Completeness:

Completeness estimates are somewhat subjective as it is impossible for any LCA or inventory to be 100% complete. However, based on expert judgment, it is believed that given the overall data quality that the study is at least 95% complete. As such, at least 95% of system mass, energy, and environmental relevance were covered.

Uncertainty:

Because a large number of data sets are linked together in the LCA models, it is unknown how many of the data sets have goals that are dissimilar to this LCA. As such, it is difficult to estimate overall uncertainty of the LCA models. However, primary source data was used whenever possible and the most appropriate secondary data sources were used throughout the models. The Sphera and ecoinvent databases are widely accepted by the LCA community and CEPE's LCI Database is based off Sphera and ecoinvent data, just optimized/corrected for coating manufacturing processes.

Since the reference PCR stipulated the majority of the crucial LCA assumptions, Sherwin-Williams is comfortable with the methodology of the LCA and feel they reflect best-practices.

Limitations:

LCA is not a perfect tool for comparisons and impact values are constantly changing due to shifts in the grid mix, transportation, fuels, etc. Because of this, care should be taken when applying or interpreting these results. This being said, the relative impacts between products should be more reliable and less sensitive versus the specific impact category and metric values.



As stated in the LCA report, there were cases where analogue chemicals had to be used in the LCA models. This occurred when no LCI data was available for an intermediate chemical/material. This was typically limited to additives representing a very small amount of the overall formula (less than a percent), but still may impact the results. Likewise, there were cases where data had to be used from a different region or technology. These instances were uncommon and noted in the Data Quality section of the report and were not expected to have a serious effect on the results, but still may limit the study.

Emissions to Water, Soil, and to Indoor Air:

The *Sher-Loxane*[®] formulas included within this LCA are considered low-VOC and were tested to California Department of Public Health (CDPH) (CA Section 01350 *Standard Method for the Testing and Evaluation of Volatile Organic Chemical Emissions from Indoor Sources using Environmental Chambers* Version 1.2) standard method.

VOC determination was done using the federally accepted methods outlined by the EPA in the Federal Register. Additional information on VOCs and CDPH certification can be found on the environmental data sheets for the specific *Sher-Loxane*[®] formula on <u>www.sherwin-williams.com</u>.

Critical Review:

Since the goal of the LCA was to generate an EPD, it was submitted for review by NSF Certification LLC. NSF commissioned Mr. Jack Geibig of EcoForm to conduct the formal review of the LCA report.



Additional Environmental Information:

Environmental Certifications				
СДРН	CA Section 01350 Standard Method for the Testing and Evaluation of Volatile Organic Chemical Emissions from Indoor Sources using Environmental Chambers Version 1.2			

VOC Content	
< <i>50</i> g/L	Determined by EPA VOC Regulatory Calculation

Preferred End-of Life Options for Sher-Loxane®:

Please visit <u>www.paintcare.org/</u> for information about disposing leftover latex paint. If possible, unused paint should be taken to an appropriate recycling/take-back center. Additional information can also be found on the Sherwin-Williams website at: <u>www.sherwin-williams.com/homeowners/ask-sherwin-</u>williams/painting/interior-painting-how-tos/interior-cleaning-up/.



References:

ASTM International, West Conshohocken, PA, 2014, www.astm.org.

American Coating Association Product Category Rule for Architectural Coatings. Available at http://standards.nsf.org/apps/group_public/download.php/28098/ACA%20PCR%20%2006-17-15%20-%20Final.pdf. Published June, 2015.

EPA VOC Calculation Rules. http://www3.epa.gov/ttn/atw/183e/aim/fr1191.pdf

ISO 14025:2006 Environmental labels and declarations – Type III environmental declarations – Principles and procedures.

ISO 14040:2006 Environmental management - Life cycle assessment – Principles and framework.

ISO 14044:2006 Environmental management - Life cycle assessment – Requirements and guidelines.

ISO 21930:2007 Sustainability in building construction – Environmental declaration of building products.

PaintCare - http://www.paintcare.org/

Tool for the Reduction and Assessment of Chemical and Other Environmental Impacts (TRACI) TRACI version 2.1. The Environmental Protection Agency. August 2012.

Sherwin-Williams Website. http://www.sherwin-williams.com.

© 2021 The Sherwin-Williams Company